Australian Potash Limited

Lake Wells Sulphate of Potash Project



Annual General Meeting Presentation | 18 November 2019

DISCLAIMER: IMPORTANT INFORMATION



Nature of this document

This presentation has been prepared by Australian Potash Limited (APC or the Company). The information is based on publicly available information, internally developed data and other sources. By receiving this presentation, you acknowledge and represent to the Company that you have read, understood and accepted the terms of this disclaimer.

It is the responsibility of all recipients of this presentation to obtain all necessary approvals to receive this presentation and receipt of this presentation will be taken by the Company to constitute a representation and warranty that all relevant approvals have been obtained.

Not an offer

This presentation is for information purposes only and does not purport to be all inclusive or to contain all information about the Company or any of the assets, current or future, of the Company.

This presentation does not comprise a prospectus, product disclosure statement or other offering document under Australian law (and will not be lodged with ASIC) or any other law.

This presentation also does not constitute or form part of any invitation, offer for sale or subscription or any solicitation for any offer to buy or subscribe for any securities in any jurisdiction nor shall it or any part of it form the basis of or be relied upon in connection therewith or act as any inducement to enter into any contract or commitment with respect to securities.

Any decision to purchase new shares must be made on the basis of each investor's own investigations and inquiries into the Company and on the basis of information contained in any future prospectus or offer document prepared and issued to eligible investors by the Company, and a review of the Company's other periodic and continuous disclosure announcements lodged with the ASX, which are available at www.asx.com.au.

This presentation does not constitute an offer to sell, or a solicitation of an offer to buy, any securities in the United States. This presentation and its contents must not be distributed, transmitted or viewed by any person in the United States or any jurisdiction where the distribution, transmission or viewing of this document would be unlawful under the securities or other laws of that or any other jurisdiction.

Not investment advice

This presentation is not investment or financial product advice (nor tax, accounting or legal advice) and its contents are not intended to be used for the basis of making an investment decision.

Recipients of this presentation should carefully consider whether the Company is an appropriate investment for them in light of their personal circumstances, including their financial and taxation position.

This presentation does not take into account the individual investment objectives, financial situation and particular needs of each investor or shareholder. You may wish to seek independent financial and taxation advice before making any decision in respect of this presentation. Neither APC nor any of its related bodies corporate is licensed to provide financial product advice in respect of the Company's securities or any other financial products.

Competent Person's Statement

The information in the announcement that relates to Mineral Resources and Reserves is based on information that was compiled by Mr. Duncan Gareth Storey. Mr. Storey is a Director and Consulting Hydrogeologist with AQ2, a firm that provides consulting services to the Company. Neither Mr. Storey nor AQ2 own either directly or indirectly any securities in the issued capital of the Company. Mr. Storey has 30 years of international experience. He is a Chartered Geologist with, and Fellow of, the Geological Society of London (a Recognised Professional Organisation under the JORC Code 2012). Mr. Storey has experience in the assessment and development of palaeochannel aquifers, including the development of hypersaline brines in Western Australia. His experience and expertise are such that he qualifies as a Competent Person as defined in the 2012 edition of the "Australian Code for Reporting of Exploration Results, Mineral Resources and Ore reserves". Mr. Storey consents to the inclusion in this report of the matters based on this information in the form and context as it appears.

The information in this report that relates to Exploration Results is based on information compiled by Christopher Shaw who is a member of the Australian Institute of Geoscientists (AIG). Mr. Shaw is an employee of Australian Potash Ltd. Mr. Shaw has sufficient experience relevant to the style of mineralisation and type of deposit under consideration and to the activity currently being undertaken to qualify as a Competent Person as defined in the 2012 edition of the 'Australasian Code for Reporting of Exploration Results, Mineral Resources and Ore Reserves'. Mr. Shaw consents to the inclusion in this report of the matters based on his information in the form and context in which it appears.

The information in this report that relates to mineral processing is based on information compiled by Mr Antoine Lefaivre, a Competent Person who is a Member of the *Ordre des Ingénieurs du Québec* (Order of Engineers of Quebec). Mr Lefaivre is employed by Novopro Projects Inc. and has sufficient experience that is relevant to the style of minerals processing and type of deposit under consideration and to the activity being undertaken to qualify as a Competent Person as defined in the 2012 Edition of the 'Australasian Code for Reporting of Exploration Results, Mineral Resources and Ore Reserves'. Mr Lefaivre consents to the inclusion in the report of the matters based on his information in the form and context in which it appears.

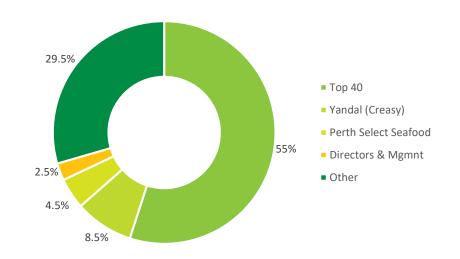
Forward Looking Statements Disclaimer

This announcement contains forward-looking statements that involve a number of risks and uncertainties. These forward-looking statements are expressed in good faith and believed to have a reasonable basis. These statements reflect current expectations, intentions or strategies regarding the future and assumptions based on currently available information. Should one or more of the risks or uncertainties materialise, or should underlying assumptions prove incorrect, actual results may vary from the expectations, intentions and strategies described in this announcement. No obligation is assumed to update forward looking statements if these beliefs, opinions and estimates should change or to reflect other future developments.

CORPORATE SNAPSHOT



Capital Structure	Amount
Shares on Issue	357,573,073
Share Price Range (12 Months)	\$0.135-\$0.065
Listed Options (ASX: APCOA, 20¢, 10/2019) (ASX: APCOB, 12¢, 08/2021)	37,594,906 47,850,135
Unlisted Options (10c - 22.5¢, various dates)	26,350,023
Market Capitalisation	~\$31m
Cash (30/09/19 incl. R&D Tax Incentive)	\$2.1m
Enterprise Value	~\$28.9m





Board	
Jim Walker	Non-Executive Chairman
Rhett Brans	Non-Executive Director
Brett Lambert	Non-Executive Director
Matt Shackleton	Managing Director & CEO
Sophie Raven	Company Secretary

Management	
Scott Nicholas	Chief Financial Officer
Jay Hussey	Chief Commercial Officer
Stewart McCallion	Project Manager
Chris Shaw	Exploration Manager

LAKEWELLS PROJECT FINANCIALS



Technically robust with attractive financial outcomes based on conservative assumptions

DFS Results

Outcome	Units	Mine Plan
Life of Mine	Years	30
SOP Production	Mt	4.5

Key Assumptions

Assumption	Units	Weighted Average
Average realised SOP Price	US\$/t	614
Exchange Rate	AUD/USD	0.67

Major Operational Expenditure Items

Life of Mine Opex ¹	US\$/t SOP		
Salt harvesting	16		
Power supply	40		
Reagents & Consumables	116		
Labour	30		
Transport and Logistics	36		
Maintenance	4		
Indirects	20		
Total Cash Cost	262		

Financial Outcomes

	Units	Pre-Tax	Post-Tax
NPV ₈ (nominal)	A\$m	665	441
IRR	%	25	21
Operational Payback	years	4.0	4.75
Annual average free cash flow	A\$m p.a.	100	70

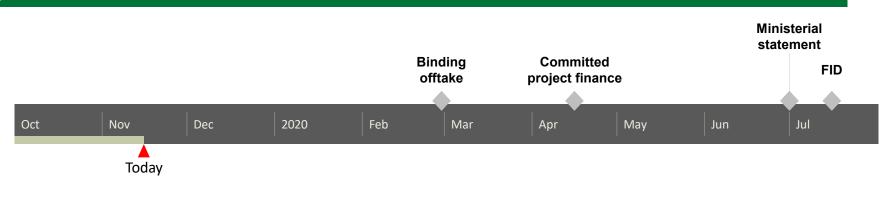
Major Capital Expenditure Items


Capex Item	AUD M
Project indirects	37
Bore-field	48
Evaporation ponds	26
Processing plant	58
Non-process infrastructure	19
Contingency	20
Total Capex	208
Capital Intensity	1,387

LAKE WELLS PROJECT SCHEDULE



Key project activities to first construction





INVESTMENT CASE SUMMARY



- Flagship SOP asset: Lake Wells Potash Project JORC2012 Measured Resource of 18.1Mt SOP and 3.6Mt SOP Reserve
- \sim 150ktpa SOP production yields pre-tax NPV $_8$ of \$665m and IRR of 25% on total capex of \$208m
- Multi-generational mine life potential: 30 year Life of Mine run-rate uses only 21% of Total Measured Resource
- Strong board and management team with extensive project financing, development, management and SOP marketing experience
- 5 Capital intensity of A\$1,387/t SOP leads peer space and is complemented by first quartile operating costs
- Global and domestic SOP markets heavily supply constrained global demand forecast to expand from +6Mt to nearly 9Mt by 2040
- Existing infrastructure in place with multiple export port and distribution options via road and rail
- Rapid pathway to development with FEED to commence immediately; financing and off-take selection process underway

ASSET OVERVIEW AND LOCATIONS



KEY INFORMATION

Ownership:	 Australian Potash Limited (100%)
Commodity:	Sulphate of Potash suite of products
Operation Type:	Bore-field (78 bore network) abstraction, solar salt evaporation and processing
Deposit:	Brine contained within paleochannel
JORC Reserves & Resources:	Reserves: 3.6Mt of SOP Resources: 18.1MT of SOP
Tenement Area:	 3 mining leases 17 exploration licenses Tenements cover an area of 2,100km²
Status:	Environmental approvals in place

PROBABLE ORE RESERVES¹

Brine Volume Recovered (Mm³)	Average Produced K Concentratio n (mg/L)	K Mass (MT)	SOP Mass (MT)	Proportion of Measured Resource	Proportion of LOM Production
490	3,325	1.6	3.6	21%	96%

RECOVERED BRINE AND MASS FOR FIRST 10 YEARS OF OPERATIONS AND LOM

Brine Volume Recovered (Mm³)	Mining Period	Average Pumping Rate (L/s)	К	K Concentration (mg/L)		Mass Potassium Recovered (MT)	Mass SOP Recovered (MT)	Proportion of Measured Resource
(<i>)</i>		rtato (E/O)	Start	End	Average	recovered (mr)		Rossuros
170	0-10 yrs	540	3,570	3,390	3,450	0.6	1.3	7%
511	0-30 yrs	540	3,570	3,250	3,350	1.7	3.8	21%

Asset Locations



BOARD OF DIRECTORS



Highly Experienced Board Specialising in Project Execution

Jim Walker Non-Executive Chairman	 45 years' experience in the resources industry, at both senior management and board level. Has previously held the position of Managing Director and Chief Executive Officer of WesTrac Pty Ltd, during which time that company enjoyed significant expansion across Australia and into north-east China. Currently the Chairman of Austin Engineering Ltd (ASX: ANG), Wesley College and the State Training Board, and is also Deputy Chairman of RACWA Holdings Pty Ltd and the WA Motor Museum.
Matt Shackleton Managing Director & CEO B.Comm. (Economics & Accounting), MBA, FICAA, CA	 Chartered Accountant with 20+ years experience in senior management and board roles, Joined as Executive Chairman in July 2014. Previously Managing Director of Western Australian gold developer Mount Magnet South NL (ASX: MUM), and founding director of West African gold and bauxite explorer Canyon Resources Limited (ASX: CAY). Has also held senior roles with Bannerman Resources Limited (ASX: BMN), Skywest Airlines, iiNet Limited (ASX: IIN) and London investment bank DRCM Global Investors.
Rhett Brans Non-Executive Director Dip.Engineering (Civil), MIEAUST CPENG	 Experienced director and civil engineer with 45+ years experience in project developments. Currently a Non-executive Director with Carnavale Resources Ltd (ASX: CAV) and AVZ Minerals Ltd (ASX: AVZ). Previously Non-executive Director of Syrah Resources (ASX: SYR), founding director of Perseus Mining Limited (ASX: PRU) and served on the boards of Tiger Resources Limited (ASX: TGS) and Monument Mining Limited.
Brett Lambert Non-Executive Director B.App.Sc. (Mining Engineering), MAUSIMM	 Mining engineer and company director with 35 years experience in the Australian and international mineral resources industry. Previously held senior management roles with Western Mining Corporation, Herald Resources, Western Metals, Padaeng Industry, Intrepid Mines (ASX: IAU), Thundelarra Exploration (ASX: THX) and Bullabulling Gold. Has successfully managed a number of green-fields resource projects through feasibility study and development and has been involved in numerous facets of financing resource project development. Currently a Non-executive Chairman of Mincor Resources NL.

LEADING INDUSTRY PARTNERS

















Partner	Contribution
AQ2 - Independent water resources consultancy with expertise in hydrogeology and hydrology	Exploration, resource and reserve, borefield design, process water supply
Knight Piésold Consulting - Experts in engineering, environmental services, and geosciences	Evaporation and harvest pond design, capital and sustaining capital costs, and operating costs
NovoPro Projects Inc. - Specialises in developing and engineering projects applied to the metallurgical, mining, mineral processing and chemical industries	Process plant design including test work, trial concentration ponds, and process engineering. Product modelling of potassium flow from palaeochannel to final SOP product
Lycopodium - Engineering and project management group providing a complete range of services for the evaluation, development, implementation and optimisation of projects	Process plant capital and sustaining cost, operational costs, and maintenance
MBS Environmental - Provides environmental consulting expertise with a team of geochemists, environmental engineers and geoscientists	Environmental and approvals strategy and implementation
Origin Capital Group - Leading independent corporate advisory group	Financial modelling, WACC, and FX assumptions
Argus Consulting - Leading independent provider of potash price, market data, and business intelligence	Sulphate of potash and muriate of Potash supply and demand fundamentals including price forecasts

SOP MARKET- DEMAND AND PRICING



Global population growth driving demand

HISTORICAL PRICING

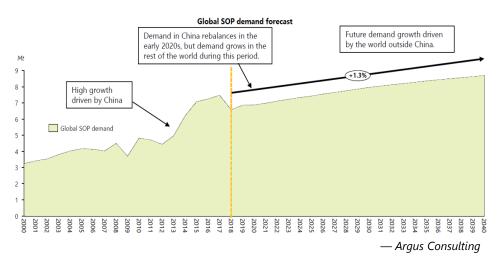
- SOP premium over MOP averages US\$269/t last five years
- SOP Europe price last 5 years stable in the range of US\$500-US\$600/t
- Premium c.US\$100/t over MOP price considered floor premium - Mannheim conversion cost for MOP

Published Potash Prices



MARKET DEMAND

- Global SOP demand CAGR 1.3% CAGR 2018 to 2040 reaching 8.7mt in 2040
- Global SOP demand ex-China 2.3% CAGR (much higher)
- Demand growth driven by increasing SOP application rates (developing)/Europe



MARKETING



Primary Macronutrient Fertiliser Market

3 Primary Macronutrients

Nutrient	Detail					
Phosphorous (P)	 Helps transfer energy from sunlight to plants, stimulates early root and plant growth, and hastens maturity. Few Australian soils have enough Phosphorous for sustained crop production 					
Nitrogen (N)	 Found in all plant cells, plant proteins and hormones, and in chlorophyll. Absorbed by plants from the atmosphere 					
Potassium (K)	 Potassium increases vigour and disease resistance of plants, helps form and move starches, sugars and oils in plants, and can improve fruit quality. Potassium is low or deficient in many Australian soils 					

2 Main Potash Types

	MOP (KCI)	SOP (K ₂ SO ₄)					
Annual Production	~70Mt	~7Mt					
Current Price	<us\$300 t<="" th=""><th>>US\$500/t</th></us\$300>	>US\$500/t					
Demand	elastic (substitutable)	inelastic (difficult to substitute)					
Supply	Market well supplied by global potash majors	Global supply shortage of primary resources					



Crops needing chloride



Chloride tolerant crops



Part chloride tolerant crops



Chloride sensitive crops

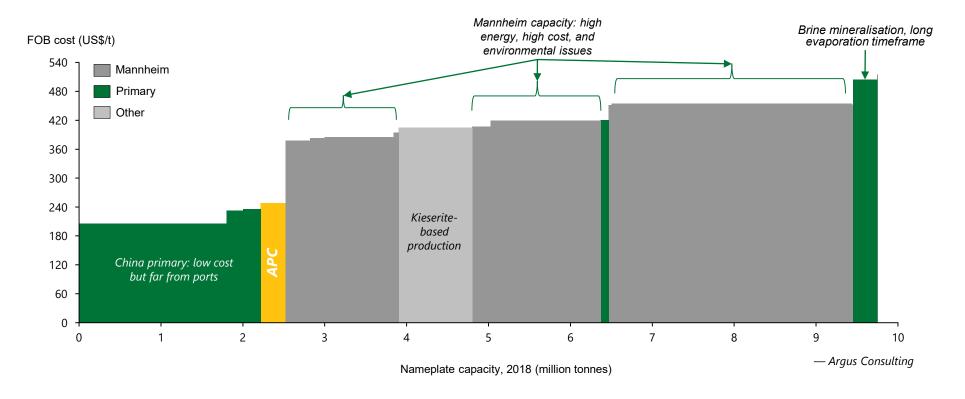
MOP Preferable SOP Preferable

SOP MARKET- DEMAND AND SUPPLY DYNAMICS



Current SOP production is dominated by high-cost Mannheim capacity

GLOBAL FOB SOP COST CURVE, 2018



TARGET MARKETS & OFFTAKES



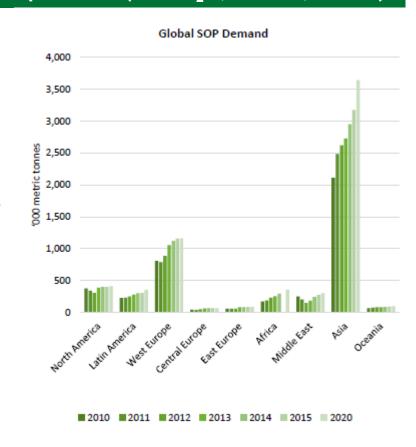
LSOP will produce high grade, premium suite of SOP products (53% K₂O, <1% Cl, 17% S)*

TARGET MARKETS

- Target markets include:
 - Australia: 360ktpa of potash with opportunity to expand SOP
 - China: c.4Mt SOP
 - South East Asia and west coast USA (superior price premium)
- Binding offtake discussions rapidly advancing with shortlist of strategic partners

OFFTAKE MOU's (up to 100,000tpa)

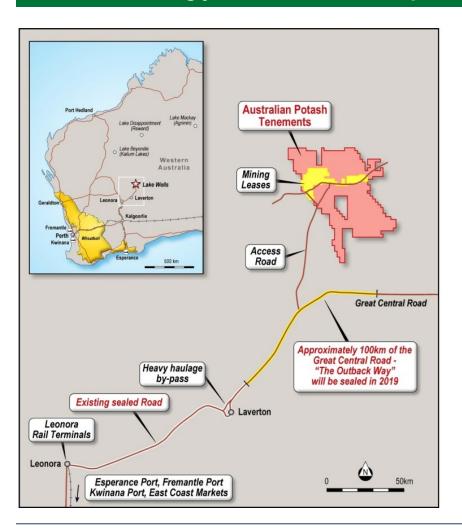
Sino-Agri	 China's largest agricultural company 18,000 retail outlets, produces SOP using Mannheim
Hubei-Agri	 China's 11th largest agricultural company Hubei is one of China's highest consuming horticultural provinces



LAKE WELLS PROJECT OVERVIEW



Desirable mining jurisdiction with simple shipping logistics



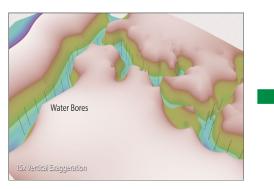
LAKE WELLS LOGISTICS & INFRASTRUCTURE

Location	160km from Laverton
Power Station & Reticulation	 Build, Own, Operate (BOO) Gas fired power station with total capacity of 12 MW Trucked LNG, power reticulated to bore-field
Site Access Road	 Minor re-alignment for site access road from the Great Central Rd CAPEX includes minor upgrade to existing access road to handle quad truck movements
Trucking	 Bulk haulage using super-quad trucks to Geraldton Port, backloaded MOP
Rail Access	 280km from Leonora rail terminals which connect to 3 WA ports and East Coast rail-lines
Accommodation Camp	 100-person permanent camp constructed, 52 person operating levels Includes medical, laundries, gymnasium, swimming pool, wet mess
Site Communications	 Long haul microwave network between Laverton and the LSOP comprising of 6 towers between 30-50m high, high-speed LAN & WAN

LAKE WELLS PROJECT OVERVIEW



Proven process flow – 150,000tpa of SOP across Life of Mine

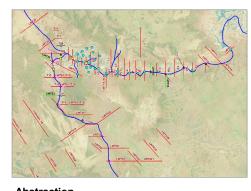


ResourceJORC2012 measured resource of 18.1 Mt

and 3.6 Mt reserve LOM



Distribution 150 kt of high purity SOP produced for domestic and export markets



Abstraction17.5 GL/yr of naturally salty water (1.14 g/cm³) is abstracted by a bore network



Processing
~1.1 Mt of harvest salts [Na, Mg & K bearing minerals] and reagents enter the SOP plant



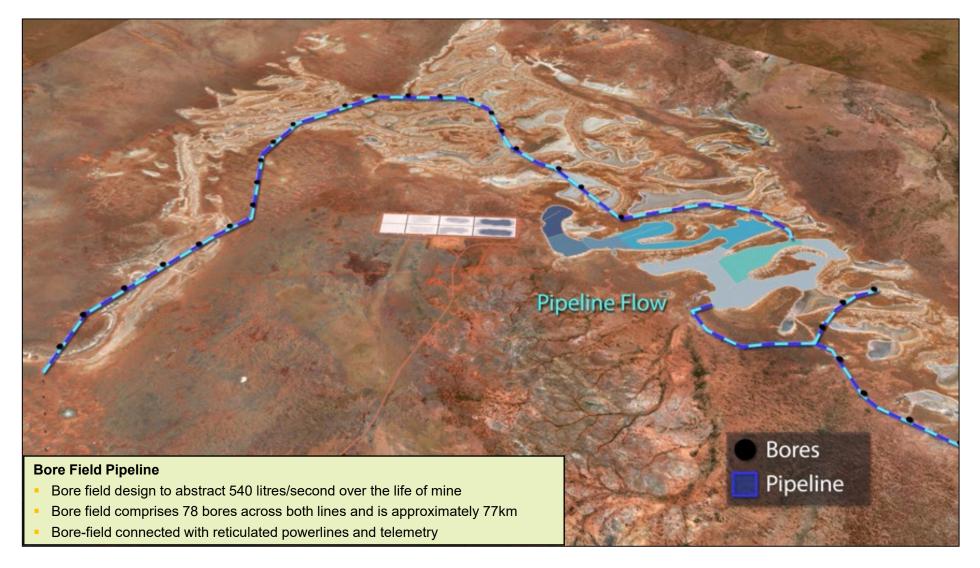
Concentration
Evaporation of 14.1 GL/yr concentrates salt in solution to 17% of the original volume



Salts precipitate as 2.2 GL/yr is evaporated from the harvest ponds, leaving 4% of original volume

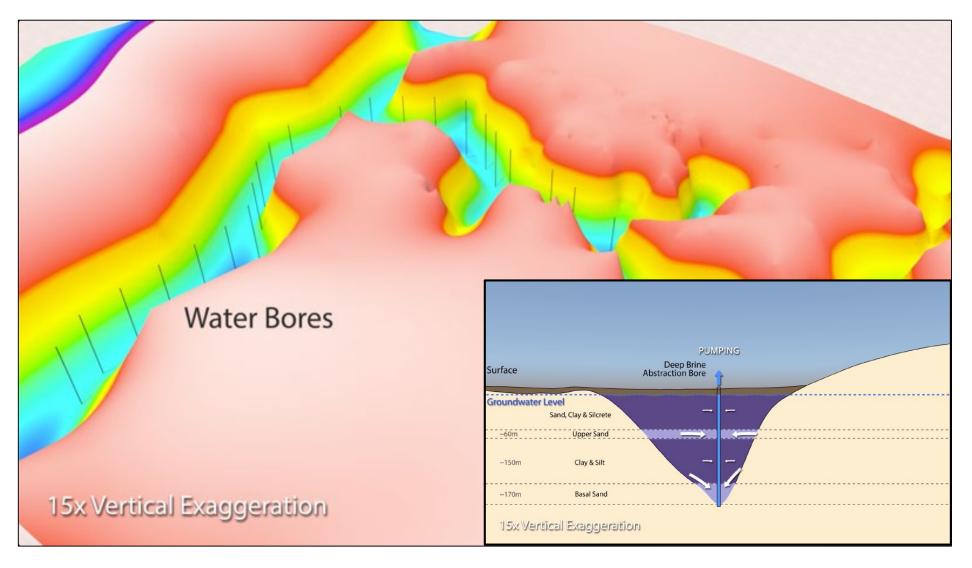
BORE FIELD





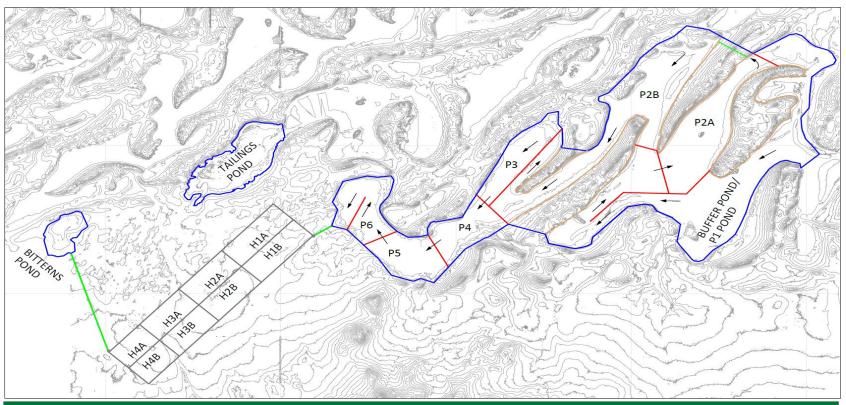
BORE FIELD





EVAPORATION PONDS





Evaporation Pond Features

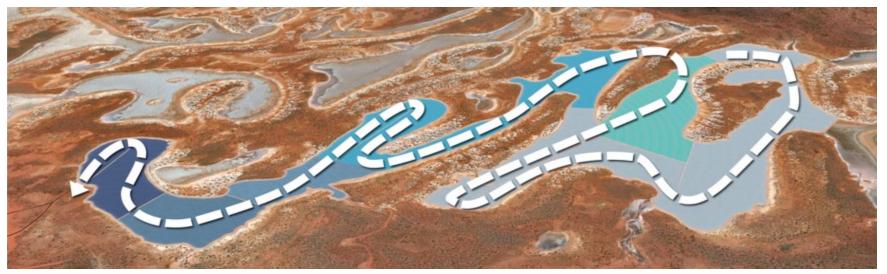
- Evaporation ponds design based on grade and climate modelling completed by Novopro
- There are three ponds in the evaporation sequence:
 - 10.03 km² required for the Buffer and Preconcentration Ponds
 - 2.67 km² required for Harvest Pond

- Buffer Pond (where brine is stored and released to buffer seasonable variations in evaporation)
- Pre-concentration Ponds (where the brine is concentrated on-playa up to the sodium chloride saturation point)
- Harvest Ponds (where the potassium bearing salts are deposited in off-playa, lined ponds for harvesting and transporting to the processing plant)

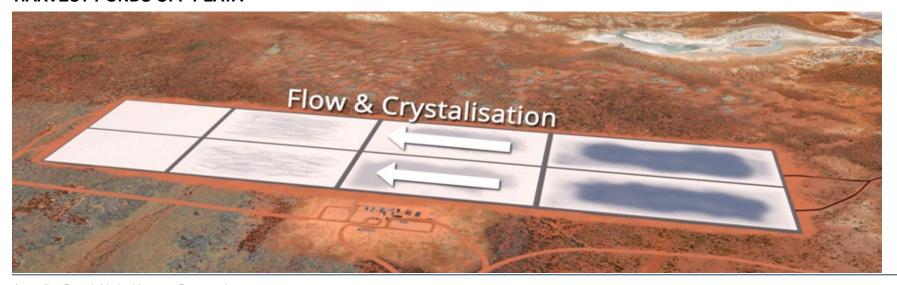
EVAPORATION PONDS



PRE-CONCENTRATION PONDS ON PLAYA



HARVEST PONDS OFF PLAYA



PROCESS PLANT

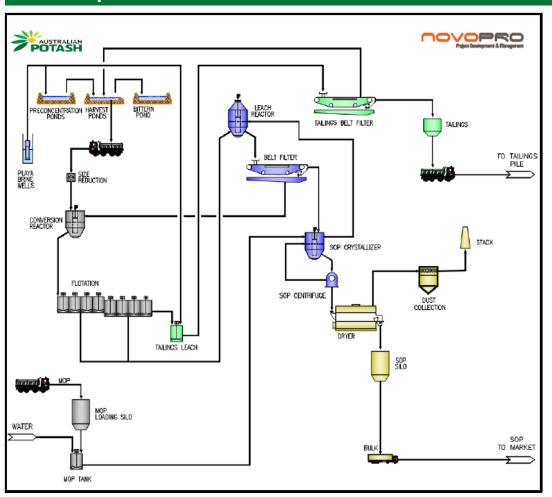




PROCESS PLANT



Processing facility designed to produce 150,000tpa of SOP from salts recovered from the harvest ponds and from MOP addition



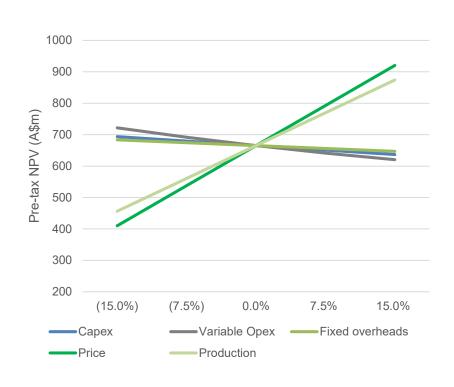
KEY PROCESS STAGES

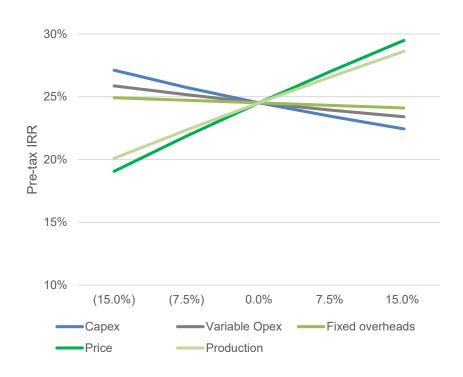
- Harvest salts loaded onto trucks and transported to processing plant
- Crushing ensures all potassium bearing salts are sufficiently liberated
- Conversion reactor salts converted to potassium bearing schoenite in an exothermic reaction
- Flotation schoenite separated from the gangue material: high purity schoenite
- Leaching precipitates additional schoenite from addition of SOP mother liquor, removes remaining halite
- MOP addition MOP is dissolved then mixed with the high purity schoenite then fed into the SOP crystalliser
- SOP crystalliser converts high purity schoenite into SOP crystals at 50°C

SENSITIVITY ANALYSIS



Scenarios on key sensitivities of the Project still deliver attractive financial returns





IMPLEMENTATION & APPROVALS



EPCM project execution model with oversight from the Company's team												
Quarters from FID	(2)	(1)	1	2	3	4	5	6	7	8	9	10
FEED			•									
Approvals & Permitting			•									
Engineering & Procurement							>					
Brine borefield & pond construction							•					
Plant construction												
Plant commissioning & ramp-up												
Steady state production												

LICENCES & APPROVALS

Environmental & Social:	 Environmental Scoping Study (ESD) approved September 2018 Environmental Review Document (ERD) lodged in November 2019
Approvals:	 Receipt of all approvals planned for Project development commencing Q2 2020 Ministerial Statement is estimated to be received Q2 2020 Works Approval and Mining Proposal estimated to be granted Q2 2020
Granted Mining Leases:	 No 'Right to Negotiate' exists across development area Currently negotiating with local traditional owners around social license to operate

DFS SUMMARY



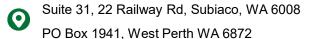
Outstanding outcomes over 30 year mine life

Compelling economics:	 Pre-tax NPV₈ of A\$665M Annual pre-tax free cash flows of A\$100M and Life of Mine (LOM) pre-tax free cash flows of A\$3.1Billion Pre-tax Internal Rate of Return (IRR) of 25% on robust operational and capital efficiencies 150,000 tonnes per annum (tpa) SOP production rate
Long life Project with lowest quartile production costs:	 30 year mine life with LOM production of 4.5Mt of premium high-grade SOP LOM cash cost of US\$262/t places the Project in the first quartile of the SOP cost curve
Sector leading CAPEX:	 Development CAPEX of A\$208M Capital intensity of A\$1,387/t SOP
Resources and Reserves:	 LOM production is met using maiden 3.6Mt Probable Reserve and draws on the Measured Resource Estimate of 18.1Mt drainable SOP
Clear pathway to production:	 Defined Project delivery schedule of 24 months post Final Investment Decision (FID) Financing and off-take discussions rapidly advancing FEED program commencing immediately

Australian Potash Limited







+61 8 9322 1003 ABN 58 149 390 394





